

CAPITAL AREA MPO

Technical Coordinating Committee
Meeting

September 7, 2017 10:00 AM

- 1. Welcome and Introductions
- 2. Adjustments to the Agenda
- 3. Public Comments

This is an opportunity for comments by those in attendance.

Please limit comments to three minutes for each speaker.



4. Minutes

Minutes – August 3, 2017 minutes

Requested Action:

Approve the August 3, 2017 meeting Minutes

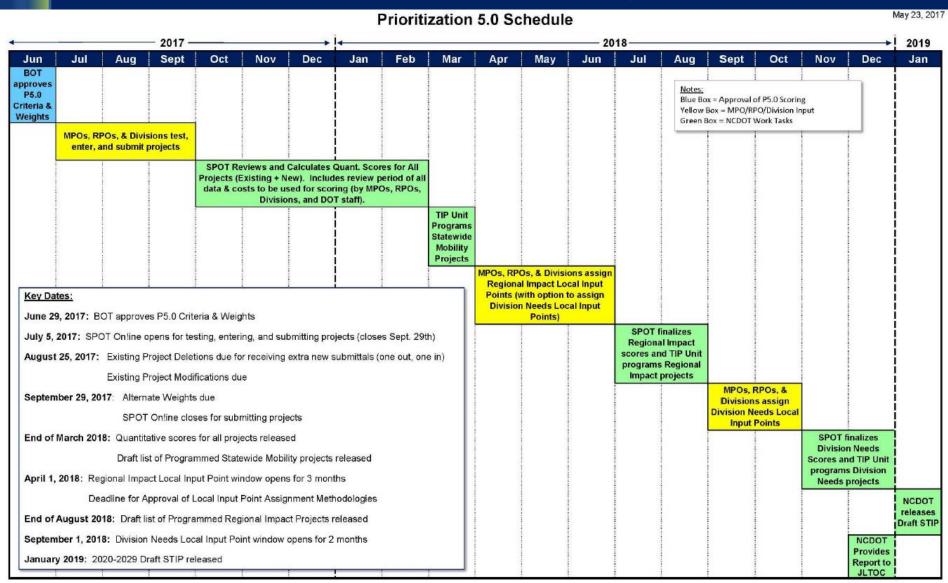


5. Regular Agenda




5.1 Prioritization 5.0 Modal Candidate Project Lists

P5.0 Schedule & Updates



Highway Scoring Criteria & Weights (Default)



Note: Region(s) ____ and Division(s) ____ use Alternate Criteria & Weights

P5.0 Alternate Criteria

| • | Regional Impact | Default | Proposed Region A | | | | | |
|---|--|---------|-------------------|--|--|--|--|--|
| | Congestion | 20% | 15% | | | | | |
| | Benefit Cost | 20% | 20% | | | | | |
| | Safety | 10% | 10% | | | | | |
| | Accessibility / Connectivity | 10% | 10% | | | | | |
| | Freight | 10% | 15% | | | | | |

Division Needs

| _ | Congestion | 15% |
|---|------------------------------|-----|
| _ | Benefit Cost | 15% |
| _ | Safety | 10% |
| _ | Accessibility / Connectivity | 5% |
| _ | Freight | 5% |

Division 4 – no change



P5.0 Alternate Criteria

| • | Regional Impact | Default | Proposed Region C |
|---|--|---------|-------------------|
| | Congestion | 20% | 20% |
| | Benefit Cost | 20% | 20% |
| | Safety | 10% | 10% |
| | Accessibility / Connectivity | 10% | 5% |
| | Freight | 10% | 15% |



P5.0 Alternate Criteria

| • | Division Needs | Default | Division 5 |
|---|---|------------|------------|
| | Congestion | 15% | 15% |
| | Benefit Cost | 15% | 20% |
| | Safety | 10% | 15% |
| | Accessibility / Connectivity | 5% | |
| | Freight | 5% | |
| | | | |
| | | | |
| • | Division Needs | | Division 6 |
| • | Division Needs - Congestion | 15% | Division 6 |
| • | | 15% 15% | |
| • | Congestion | | 15% |
| • | CongestionBenefit Cost | 15% | 15% 15% |



Aviation Projects

- Review committed project
- Resubmit P4 Aviation Projects
- Contacted RDU & Triangle North Executive Airport

 New Policy – Aviation projects no longer require local match



Bicycle/Pedestrian Projects

- Review of committed projects
- Review of carryover projects
- Continue proofing and updating estimated technical scores for new submittals
- Work with Division Engineers to submit as many projects as possible

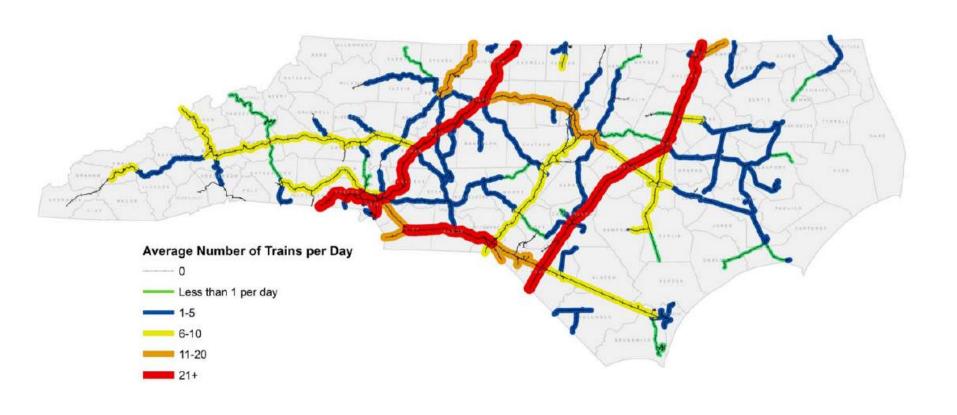
Public Comments received on Triangle Bikeway



Rail Projects

- Review committed projects
- Resubmit P4 Rail Projects
- Include additional Grade Separations identified in CAMPO Studies
- Continue working with Divisions and Rail Division on identifying improvements (double tracking, sidings, crossovers)
- Work with Division Engineers to submit as many projects as possible

2016 Train Volumes in North Carolina



CAMPO SPOT Review

CAMPO can submit 43 additional roadway projects

Pre-FY2018 STIP
Projects

Existing SPOT
Database Projects

Remaining M/P

- Initial List Creation:
- STIP-funded projects prior to 2018 and
- Existing SPOT database projects
- MTP projects (SPOT requirement)
 - Delay, Travel Time, Socio-Economic growth trend metrics used as basis for comparing projects
 - A. E+C Delay/Lane Mile
 - B. 1st Decade Delay/Lane Mile
 - C. 2nd Decade Delay/Lane Mile
 - D. Network Connectivity
 - E. Interchanges/Operational Improvements
 - F. ITS Projects
- Results in a list of 43+ recommended submittals
 - Staff will coordinate with NCDOT Divisions to ensure maximum submittal of CAMPO projects.



Roadway Projects

- Multiple meetings with SPOT & Scoring Leads
- US 1 (Capital Blvd) Upgrade Corridor
- Managed Motorway active traffic management, ITS, ramp-metering, variable speeds, dynamic signage/messaging
- NC 55, Judd Parkway Extension
- Updated Division Needs projects (TRM v6 analysis)
- Work with Division Engineers to submit as many projects as possible

Transit Projects

- Review committed projects
- Contacted Transit Agencies for project requests
- Resubmit P4 Transit Projects
- Work with Transit Agencies and staff to identify most competitive projects
- Work with Division Engineers to submit as many projects as possible



5.1 Prioritization 5.0 Modal Candidate Project Lists

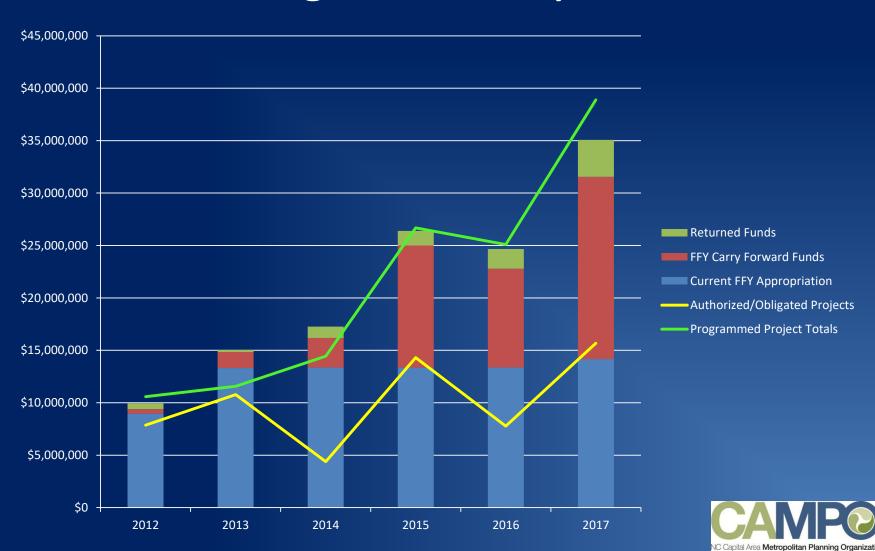
Requested Action:

Recommend approval of the alternate criteria for Region A, Region C, and Divisions 5 & 6

Recommend approval of the modal candidate project lists to the Executive Board

5.2 FFY 2017 (LAPP) Available Funding Report

Funding Availability Chart



Unused 'Available' STPDA & TAP Funds Exposure Rate

2015

(at the end of FFY15)

100%

\$12M

2016

(at the end of FFY16)

140%

\$17M

2017

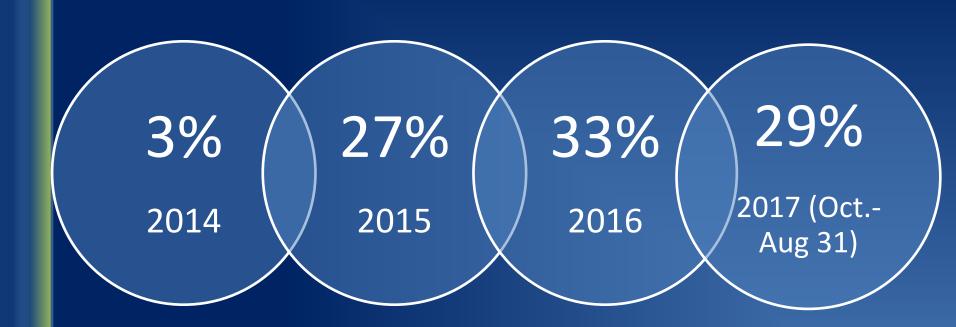
(August 31, 2017)

115%

\$16M



Annual Obligation Rate: Percent of Programmed Funds Obligated on Schedule





Anticipated Fund Balance

Current Sept. '17 Exposure

Anticipated Oblig.

2018 Funds (Oct.)

Anticipated Dec. '17 Exposure

STPDA/TAP

\$16M

-\$11M

+\$14M

\$19M

CMAQ

\$18M

-\$5M

+\$6M

\$19M



Agreement Status

This is the first key date identified for Shovel Ready Projects

Requested Action:

Receive as information



5.3 FY 2016-25 Transportation Improvement Program - Amendment #7

- NCDOT's STIP Unit notified the MPO of amendments to the 2016-2025 State TIP. The MPO should update the TIP to reflect these changes in order to meet federal regulations stating that the TIP and STIP must be identical and include all projects with federal funding or are deemed regionally significant.
- Staff will release the draft FY 2016-2017 Transportation Improvement Program Amendment #7 for public review and comment from September 7, 2017 through October 8, 2017 and tentatively schedule a public hearing at the October 2017 Executive Board meeting.



FY 2016-2025 Transportation Improvement Program - Amendment #7

| | Project | Description | As Currently Programmed | | | | | | | | | | | | | |
|----------|---|--|-------------------------|--------|-------------|------------|---------------|--------------|-------|-------|-------|-------|-------|-------|-------------|-------------------------|
| ID | | | Phase | Source | Prior Years | FY17 | FY 18 | FY 19 | FY 20 | FY 21 | FY 22 | FY 23 | FY 24 | FY 25 | Future Year | Total (100%) |
| U-5746 | US 401 | Future NC 540 to SR 1010 (Ten-Ten Road). Add lanes ROW Delayed from FY18 to | ROW | T | | | \$ 10,953,000 | | | | | | | | | \$ 10,953,000 |
| | | FY19; CON delayed from FY19 to FY20 | UTIL | T | | | | \$ 1,314,000 | | | | | | | | \$ 1,314,000 |
| | | | CON | Т | | | | \$ 7,718,000 | | | | | | | | \$ 7,718,000 |
| | | | | | | | | | | | | | | | | |
| | | | | | | | | | | | | | | | | |
| TP-4903A | | Downtown Operations Plan Regionally-significant project included in FY2018 Wake | | | | | | | | | | | | | | |
| | Implementation- | Transit Work Plan | | | | | | | | | | | | | | |
| | Planning- GoRaleigh | | | | | | | | | | | | | | | |
| | | | | | | | | | | | | | | | | |
| TP-4904A | Wake Transit Plan | Downtown Multimodal Facility Feasibility Study Regionally-Significant Project in Wake | | | | | | | | | | | | | | |
| | Implementation- | Transit Plan | | | | | | | | | | | | | | |
| | Planning- GoCary | | | | | | | | | | | | | | | |
| TP-4905A | Wake Transit Plan | Fixed Guideway Transit Corridor Major Investment Study Regionally-Significant Project | | | | | | | | | | | | | | |
| | Implementation- | in Wake Transit Plan | | | | | | | | | | | | | | |
| | Planning- GoTriangle | | | | | | | | | | | | | | | |
| | | | | | | | | | | | | | | | | |
| | | | | | | | | | | | | | | | | |
| TP-4906A | Wake Transit Plan | ransit Plan Multi-Year Bus Service Implementation and Staffing Plan Regionally-Significant project | | | | | | | | | | | | | | |
| | Implementation- included in FY2018 Wake Transit Work Plan | | | | | | | | | | | | | | | |
| | Planning-Go Raleigh | | | | | | | | | | | | | | | |
| | & GoTriangle | | | | | | | | | | | | | | | |
| | | | | | | | | | | | | | | | | |
| TD-5300 | Wake Transit Plan | Raleigh Union Station Bus Facility Regionally-Significant Project in Wake Transit Plan | | | | | | | | | | | | | | |
| | Implementation- Facilities- Go Triangle | | | | | | | | | | | | | | | |
| | _ | | | | | | | | | | | | | | | |
| TG-5234 | GoCary Bus Stop | Bus stop imrovements Add additional local funding from Wake Transit Plan | CON | STBGDA | | | \$ 400,000 | 1 | | | | | | | | \$ 400,000 |
| | Improvements | | | L | | | \$ 100,000 | | | | | | | | | \$ 100,000 |
| U-5537 | Lake Pine Drive | Widen to 3 lanes - north of Macgregor Pines Road to north of Versailles Drive. Includes 10 | NEDA/DE | ether* | \$ 175,000 | | | | | | | | | | | \$ 175,000 |
| U-003/ | Lake Fille Dilve | ft multiuse path east side; 5 ft sidewalk west side. Move CON to FY 2018. | NEPAPE | SIBODA | \$ 175,000 | | | | | | | | | | | \$ 175,000 \$ 75,000 |
| | 1 | | ROW | STBGDA | \$ 15,000 | \$ 91,447 | | | | - | | | | | | \$ 91,447 |
| | 1 | | ROW | JIBUUA | | \$ 22,862 | | | | | | | | | | \$ 22,862 |
| | † | | CON | STBGDA | | \$ 632,553 | | | | | | | | | | \$ 632,553 |
| | 1 | | 0011 | I | | \$ 158,138 | | | | | | | | | | \$ 158,138 |
| TD-5289 | GoRaleigh CNG | Add Compressed Natural Gas (CNG) fueling station to GoRaleigh's Poole Road Bus | PE | STBGDA | | \$ 100,100 | \$ 244,800 | | | | | | | | | \$ 244,800 |
| | Fueling | Maintenance Facility Add additional local funding from Wake Transit Plan | | L | | | \$ 61,200 | | | | | | | | | \$ 61,200 |
| | 1 | | CON | STBGDA | | | \$ 2,515,200 | | | | | | | | | \$ 2,515,200 |
| | 1 | | | L | | | \$ 628,800 | | | | | | | | | \$ 628,800 |



FY 2016-2025 Transportation Improvement Program - Amendment #7

| | Project | Description | TIP Amendment #7 | | | | | | | | | | | | |
|----------|--------------------------------------|---|------------------|--------|-------------|--------------|---------------|--------------|-------|-------|-------|-------|-------|-------------|---------------|
| ID | | | Phase | Source | Prior Years | FY 18 | FY 19 | FY 20 | FY 21 | FY 22 | FY 23 | FY 24 | FY 25 | Future Year | Total (100%) |
| U-5746 | US 401 | Future NC 540 to SR 1010 (Ten-Ten Road). Add lanes ROW Delayed from FY18 to | ROW | Т | | | \$ 10,953,000 | | | | | | | | \$ 10,953,000 |
| | 1 | FY19; CON delayed from FY19 to FY20 | UTIL | Т | | | \$ 1,314,000 | | | | | | | | \$ 1,314,000 |
| | 1 | | CON | T | | | | \$ 7,718,000 | | | | | | | \$ 7,718,000 |
| | 1 | | | | | | | | | | | | | | |
| | | | | | | | | | | | | | | | |
| TP-4903A | Wake Transit Plan | Downtown Operations Plan Regionally-significant project included in FY2018 Wake | PL | FUZ | | \$ 400,000 | | | | | | | | | \$ 400,000 |
| | Implementation- | Transit Work Plan | | L | | \$ 875,000 | | | | | | | | | \$ 875,000 |
| | Planning- GoRaleigh | | | | | | | | | | | | | | |
| | | | | | | | | | | | | | | | |
| TP-4904A | Wake Transit Plan | Downtown Multimodal Facility Feasibility Study Regionally-Significant Project in Wake | PL | L | | \$ 300,000 | | | | | | | | | \$ 300,000 |
| | Implementation- Planning- GoCary | Transit Plan | | | | | | | | | | | | | |
| | Flatining- Godary | | | | | | | | | | | | | | |
| TP-4905A | Wake Transit Plan | Fixed Guideway Transit Corridor Major Investment Study Regionally-Significant Project | PL | L | | \$ 2,000,000 | | | | | | | | | \$ 2,000,000 |
| | Implementation- | in Wake Transit Plan | | | | | | | | | | | | | |
| | Planning- GoTriangle | | | | | | | | | | | | | | |
| |] | | | | | | | | | | | | | | |
| | | | | | | | | | | | | | | | |
| TP-4906A | Wake Transit Plan | Multi-Year Bus Service Implementation and Staffing Plan Regionally-Significant project | PL | FUZ | | \$ 400,000 | | | | | | | | | \$ 400,000 |
| | Implementation- | included in FY2018 Wake Transit Work Plan | | L | | \$ 976,853 | | | | | | | | | \$ 976,853 |
| | Planning-Go Raleigh & GoTriangle | | | | | | | | | | | | | | |
| | & Corriangle | | | | | | | | | | | | | | |
| | W I T 3 DI | Dividic Oct. D. F. T. D. J. H. O. JF. AD. J. A. D. J. A. | | | | | | | | | | | | | |
| TD-5300 | Wake Transit Plan Implementation- | Raleigh Union Station Bus Facility Regionally-Significant Project in Wake Transit Plan | PE | L | | \$ 2,700,000 | \$ 2,808,000 | | | | | | | | \$ 5,508,000 |
| | Facilities- Go Triangle | | | | | | | | | | | | | | |
| TG-5234 | GoCary Bus Stop | Bus stop imrovements Add additional local funding from Wake Transit Plan | CON | STBGDA | | \$ 400,000 | | | | | | | | | \$ 400.000 |
| 10-0204 | Improvements | Bus stop inflovements Add additional local funding from wake Transit Plan | CON | J | | \$ 495,000 | | | | | | | | | \$ 495,000 |
| | Improvements | | | - | | \$ 455,000 | | | | | | | | | \$ - |
| U-5537 | Lake Pine Drive | Widen to 3 lanes - north of Macgregor Pines Road to north of Versailles Drive. Includes 10 | PE/NEPA | STBGDA | \$ 175,000 | | | | | | | | | | \$ 175,000 |
| | 1 | ft multiuse path east side; 5 ft sidewalk west side. Move CON to FY 2018. | | L | \$ 75,000 | | | | | | | | | | \$ 75,000 |
| | 1 | | ROW | STBGDA | \$ 91,447 | | | | | | | | | | \$ 91,447 |
| |] | | | L | \$ 22,826 | | | | | | | | | | \$ 22,826 |
| |] | | CON | STBGDA | | \$ 632,553 | | | | | | | | | \$ 632,553 |
| | | | | L | | \$ 158,138 | | | | | | | | | \$ 158,138 |
| TD-5289 | GoRaleigh CNG | Add Compressed Natural Gas (CNG) fueling station to GoRaleigh's Poole Road Bus | PE | STBGDA | | \$ 244,800 | | | | | | | | | \$ 244,800 |
| | Fueling | Maintenance Facility Add additional local funding from Wake Transit Plan | | L | | \$ 61,200 | | | | | | | | | \$ 61,200 |
| | | | CON | STBGDA | | \$ 2,515,200 | | | | | | | | | \$ 2,515,200 |
| | | | | L | | \$ 2,178,800 | | | | | | | | | \$ 2,178,800 |



5.3 FY 2016-25 Transportation Improvement Program

- Amendment #7

Requested Action:

Receive as Information



5.4 FY 2018-2027 Transportation Improvement Program

- CAMPO staff updates the Transportation Improvement Program (TIP) every two years. A draft TIP has been completed that meets the federal requirement stating that the TIP and STIP must be identical.
- Staff will release of the Draft 2018-2027 Transportation Improvement
 Program for public review and comment from September 7, 2017 to October
 8, 2017 and schedule a public hearing at the October 2017 Executive Board
 meeting.
- http://files.www.campo-nc.us/funding/transportation-improvement-program/Draft_18-27_TIP_Public_Comment.pdf



5.4 FY 2018-2027 Transportation Improvement Program

Requested Action:

Receive as Information



5.5 NCDOT Public Transportation Strategic Plan





STRATEGIC PLAN

Connecting North Carolinians to Opportunities















North Carolina Public Transportation Strategic Plan County Commissions

City Councils
Transit Boards
Metropolitan Planning Organizations
Rural Planning Organizations

August and September 2017

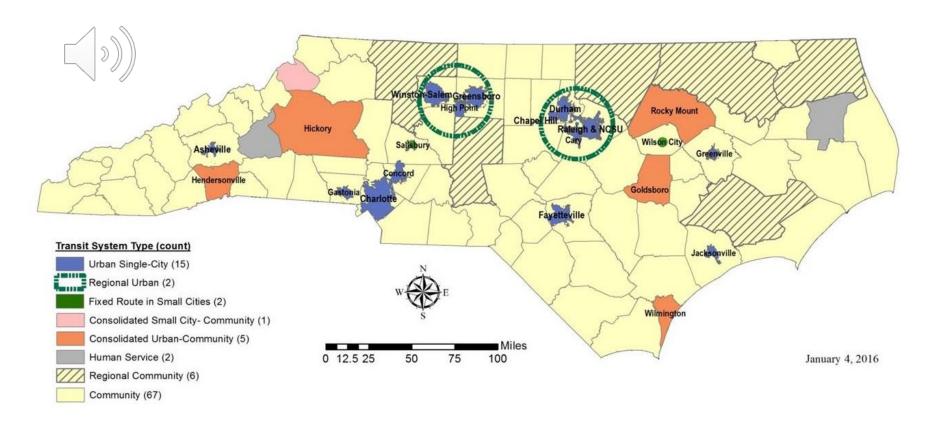
North Carolina's Transit Partnerships

 Partnerships make it possible for 74 million transit customers annually to have service in all 100 counties





PUBLICTRANSPORTATION SYSTEMS IN NORTH CAROLINA BY CATEGORY




North Carolina's Transit Investment

Statewide Mobility and Access to Opportunity

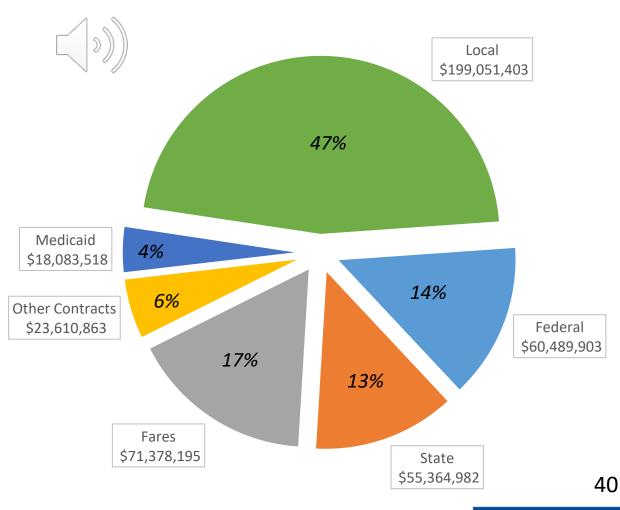




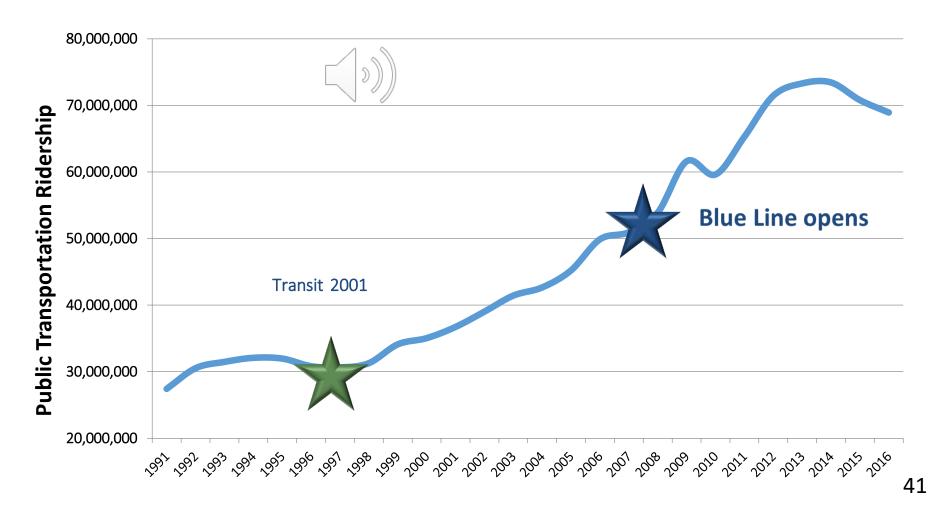
FY 2016 North Carolina Transit Operations Revenue by Source



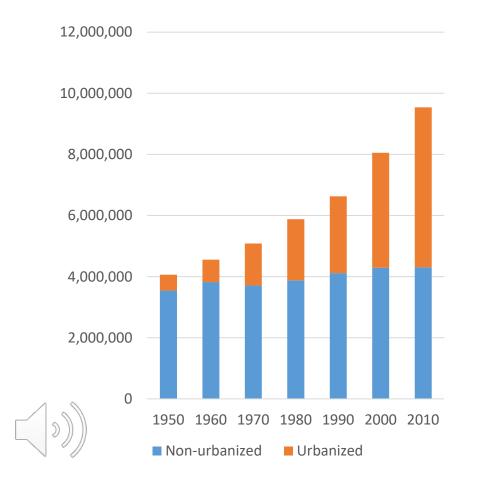
Source: Institute for Transportation Research and Education Urban and Community Operating and Financial Statistics



Exceptional Growth in Urban Public Transportation Ridership

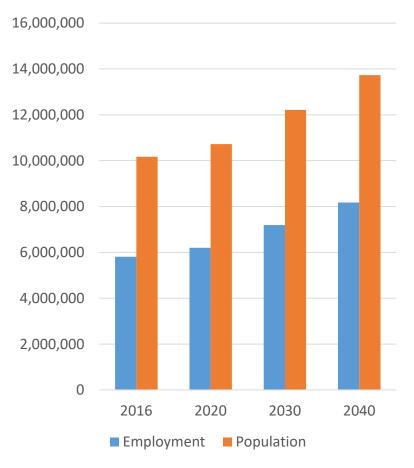


North Carolina Non-Urbanized and Urbanized Population 1950 to 2010



- U.S. Census defines urbanized areas greater than 50,000 population
- In 2010, 55% of the state's 9.5 million persons lived in urbanized areas
- From 1950 to 2010, NC's urbanized area population grew from 13% to 55% of the state's population

North Carolina Population and Employment Projections



By 2040, NC is projected to add:

- 2.4 million jobs 41% more than 2016
- 3.5 million more residents – 35% more than 2016



Source: 2017 - Woods & Poole Economics, Inc.

Population Change by Age Group 2016 to 2036



 By 2036, North Carolina's population of persons older than age 65 will grow by a million persons, or 64.5 percent.

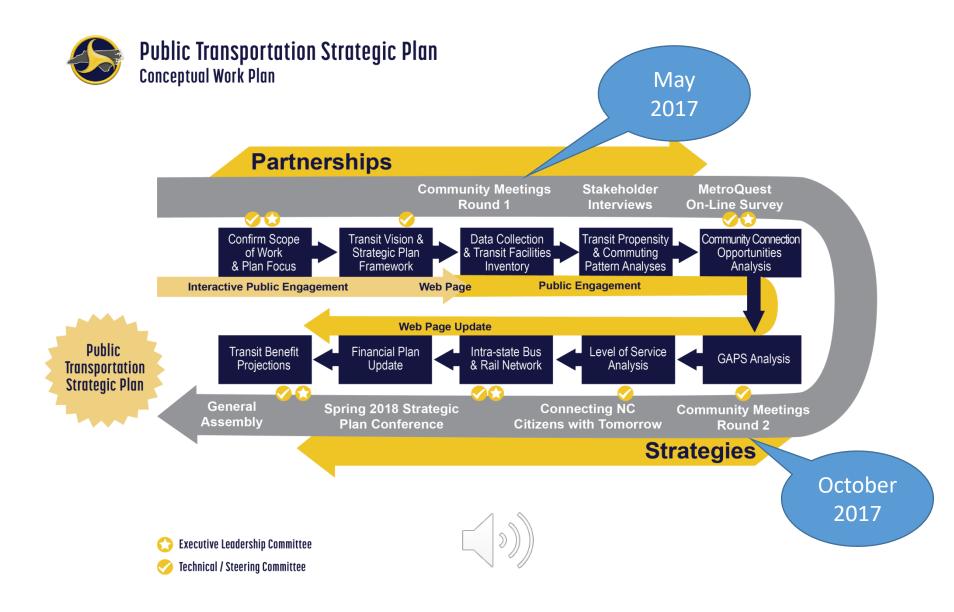
| North Carolina Population by Age Group 2016 to 2036 in millions | | | | |
|---|------|------|------|----------|
| Age Group | 2016 | 2026 | 2036 | % Change |
| < 18 | 2.3 | 2.4 | 2.6 | +10.5% |
| 18 - 24 | 1.0 | 1.1 | 1.1 | +8.2% |
| 24 - 64 | 5.3 | 5.6 | 6.1 | +14.8% |
| 64+ | 1.6 | 2.1 | 2.6 | +64.5% |

Source: NC Office of Management and Budget, 2017

Strategic Plan Desired Outcomes



- Convenient, affordable and accessible statewide public transportation network
- Phased plan both incremental and long range
- Strengthened state, regional and local partnerships
- Sustainable funding
- High-functioning network that leads to increased transit ridership



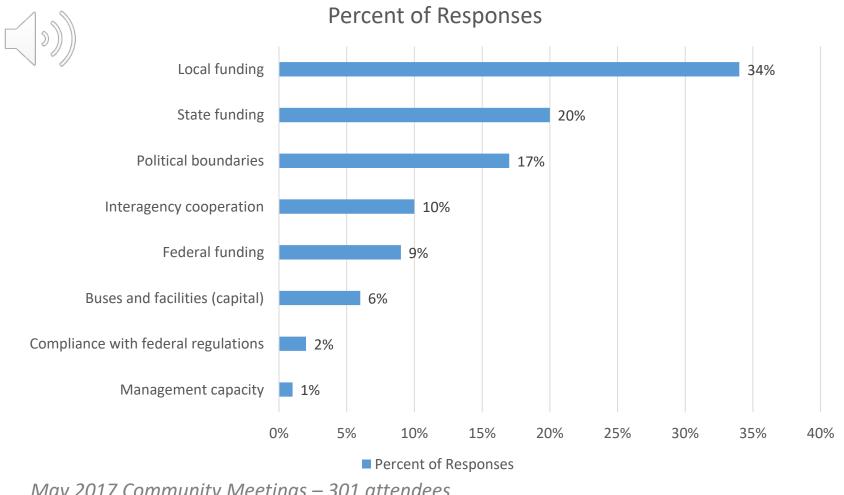
Your Vision



for Public Transportation in North Carolina

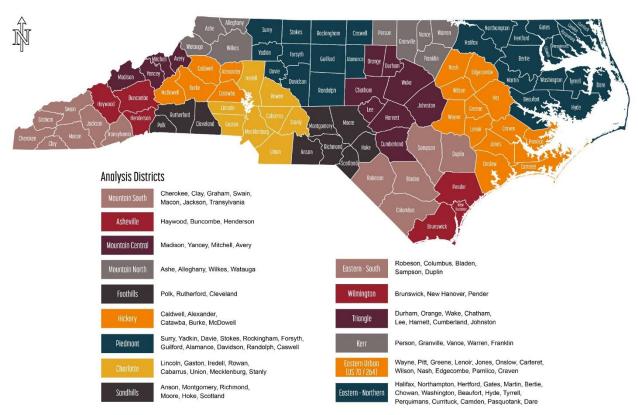
| Category | # Responses | Examples |
|--------------------------|-------------|---|
| Extent of Transit System | 37 | No-borders, Ubiquitous, Regional, Rural, Growing |
| Service Characteristic | 37 | Frequent, Multi-modal, Fast, Innovative |
| Connected / Opportunity | 28 | Connected, Seamless, Coordinated, Options |
| Customer Experience | 28 | Easy, Convenient, Useful, Liberating |
| Accessible / Inclusive | 23 | Accessible, Inclusive, Critical, Lifeline |
| System Characteristic | 21 | Effective, Efficient, Successful |
| Service Specific | 18 | Light rail, High-Speed Rail, Commuter- Rail, Greenways |
| Fares and Affordability | 9 | Affordable, Single pay, Free |
| Total Responses | 206 | |

Greatest Challenge Facing Public Transportation in North Carolina



Transit Markets Analysis

 15 analysis districts for commuting patterns and opportunity analysis





Travel Market Observations

- There is a strong market for local transit services, especially in the larger urban areas
- Travel patterns are regional for work, education and services
- Longer distance regional commuting markets exist in many regions
- Access to healthcare and community colleges requires longer distance trips
- Service area boundaries create barriers to opportunities
- There are emerging markets where new local bus services may be warranted

Draft Vision and Missions

Vision: Connecting North Carolinians to Opportunities

Missions:


- ➤ Deliver a seamless frequent transit network that provides North Carolinians convenient access to employment, education, healthcare and recreation
- ➤ Improve the State's Quality of Life by:
 - Supporting economic development
 - Promoting healthy choices
 - Enabling independent living
 - Providing equality of access
- ➤ Increase Peak Period Capacity for Major Corridors



Join us in Community Outreach



MetroQuest Online Survey



Gloristine Brown, Mayor Town of Bethel, NC



https://www.ncdot.gov/nctransit/strategicplan/

Are you in the transit picture?

- ➤ October 2017 Community Meetings
- ➤ March 2018 Strategic Plan Summit

Local and Regional Transit Boards and Commissions

| Round 2 - Community Meetings | Date | Location |
|--|----------|--|
| Northeastern (12:30 p.m. to 3:30 p.m.) | 10/2/17 | Pitt County Agricultural Extension Auditorium 403 Government Circle, Suite 2 Greenville, NC 27834 |
| Southeastern (12:30 p.m. to 3:30 p.m.) | 10/4/17 | Bladen Community College Auditorium 7418 Highway 41 West, Dublin, NC |
| Technology (9:30 a.m. to 11:30 a.m.) | 10/5/17 | Research Triangle Foundation Meeting Rooms A&B 12 Davis Drive Durham, NC 27709 |
| Triangle (12:30 p.m. to 3:30 p.m.) | 10/5/17 | Research Triangle Foundation Meeting Rooms A&B 12 Davis Drive Durham, NC 27709 |
| Charlotte / Gastonia / Kannapolis (12:30 p.m. to 3:30 p.m.) | 10/16/17 | Rowan-Cabarrus Community College - South Campus Building 1000 (Main Building) Rm 106 (Comm. Rm) 1531 Trinity Church Road Concord, NC 28027 |
| Mountain North (12:30 p.m. to 3:30 p.m.) | 10/17/17 | Blue Ridge Energy 2491 US Hwy 421 South Boone, NC 28607 |
| Land Use (9:30 a.m. to 11:30 a.m.) | 10/18/17 | Piedmont Authority for Regional Transportation (PART) Board Room 107 Arrow Road Greensboro, NC 27409 |
| Piedmont (12:30 p.m. to 3:30 p.m.) | 10/18/17 | Piedmont Authority for Regional Transportation (PART) Board Room 107 Arrow Road Greensboro, NC 27409 |
| Mountain South (12:30 p.m. to 3:30 p.m.) | 10/19/17 | Asheville-Buncombe Tech Community College Conference Center, Room B 340 Victoria Road Asheville, NC 28801 |

53

Local Board Comments

- Why is transit important to your community?
- How can we build stronger and more effective partnerships?
- What programs or initiatives should be included in the Strategic Plan?







STRATEGIC PLAN

Connecting North Carolinians to Opportunities















Debbie Collins, Director

Public Transportation Division

dgcollins1@ncdot.gov

919-707-4684

Jim Ritchey

WRA

jritchey@wrallp.com

404-433-1379

https://www.ncdot.gov/nctransit/strategicplan/

5.5 NCDOT Public Transportation Strategic Plan

Requested Action:

Receive as information and provide any feedback to questions posed that can be forwarded to the Executive Board and subsequently to NCDOT-PTD



5.6 Wake Transit Implementation Update



Progress On FY 2018 Work Plan Implementation

- Bus service improvements implemented August 6th
- GoRaleigh Sunday bus ridership grew ~72% by second Sunday (+2,600 boardings)
- TPAC Administrator Hired Adam Howell
- Other staff being recruited Raleigh, Cary, GoTriangle
- Reporting will begin in October
- MYBSIP underway and MIS kicked off



Wake Transit Implementation Planning Task Progress

| Task | Sub-Task | Completion | |
|---------------------------------------|--|--|--|
| | Marketing and Communications Strategy | Completed/Approved | |
| Dublic Forces and Charles | Analysis of Gaps and Stakeholder Input | Complete | |
| Public Engagement Strategy | Recommended Strategy | September (Draft) | |
| | | October Anticipated Approval | |
| | Peer Review and Analysis of Existing Staffing Levels Completed | | |
| Staffing Model and Expectations Plan | | | |
| Starring Moder and Expectations Plan | Identification and Allocation of Staffing | Draft Completed, Final Underway | |
| | Final Report/Staffing Plan | October | |
| Community Funding Area Program | Kickoff Meeting | July | |
| | Peer Review | Underway | |
| Management Plan | Stakeholder Input/Municipal Meeting | September 18 th | |
| | Plan-Level Decision-Making Structures | August - Draft / Final - Underway | |
| Multi-Year Bus Service Implementation | Project Prioritization Policy | Underway | |
| · · | Project-Level Decision-Making | Underway | |
| Plan | Structures | Officer way | |
| | Public Engagement Plan | Underway | |
| Transit Corridors Major Investment | Kickoff Meeting | August 16 th | |
| Study | Public Engagement Plan | Underway | |
| | Project Prioritization Policy | Underway | |
| Transit Customer Surveys | Still in Scoping | ???? | |



FY 2019 Wake Transit Work Plan Development

| DATE | ACTION |
|----------------------|--|
| October 16 | Project Sponsor Budget Requests Due to TPAC Sub-Committees |
| January 17 | TPAC Considers Draft FY 2019 Wake Transit Work Plan |
| January 22 – March 9 | Agency, Stakeholder, and Public Comment on Draft Work Plan |
| April 2018 | TPAC Recommends FY 2019 Work Plan to Governing Boards |
| May & June | CAMPO & GoTriangle Public Hearings |
| By June 30 | CAMPO & GoTriangle Adopt FY 2019 Wake Transit Work Plan; GoTriangle Adopts Wake Operating and Capital Ordinances |



Preliminary Revenue Assumptions for FY 2019 Work Plan

| FY19 MODELED Tax Distric | t Revenues |
|--------------------------------------|---------------|
| ½ Cent Local Option Sales Tax (4%) | \$86,166,000 |
| Vehicle Rental Tax (2.5%) | \$3,974,000 |
| \$7.00 Vehicle Registration Tax (2%) | \$6,030,000 |
| \$3.00 Vehicle Registration Tax (2%) | \$2,585,000 |
| Subtotal Local: | \$98,755,000 |
| Federal (Bus Operations) | \$1,960,000 |
| State (Capital – Bus Purchase) | \$918,000 |
| New Farebox | \$369,000 |
| Debt Proceeds | \$19,477,0000 |
| Prior Year Funds (Capital Liquidity) | \$44,435,000 |
| Total FY 2019 Modeled Sources | \$165,914,000 |



5.6 Wake Transit Implementation Update

Requested Action:
Receive as information



6. Informational Items: Budget

6.1: Member Shares - FY 17

6.2: Operating Budget - FY 17

Requested Action:
Receive as information



7. Information Item: Project Updates

- Hot Spot Program
- Transit SystemsPlanning
- Regional Freight Plan Study
- (SRTS) John Rex Endowment Grant Award Update

- NC Non-Motorized
 Volume Data
 Program- Phase II
 Region Roll-out
- Triangle Tolling Study
- NC 98 Corridor
 Study
- Rolesville Main Street Study

Requested Action:
Receive as information



8. Information Item: Staff Reports

- MPO Director, Chris Lukasina
- TCC Chair
- NCDOT Transportation Planning Branch
- NCDOT Division 4
- NCDOT Division 5
- NCDOT Division 6
- NCDOT Rail Division
- NC Turnpike Authority

Requested Action:

Receive as information



Upcoming Events

| Date | Event |
|----------------------------------|--|
| Sept. 20, 2017 4:00 – 6:00 | Executive Board One City Plaza 421 Fayetteville Street, Suite 203 Raleigh, NC 27601 |
| Sept. 24, 2017 | Capital Area Ride for Safety Raleigh, NC www.carsride.org |
| Sept. 26-29, 2017 | NCAPA Annual Conference Greenville, NC |
| Sept. 30, 2017 1:00 – 4:00 pm | Tri-Creek Greenway Crawl The Ribbon cutting ceremony will be held at 3501 Fountain Drive Wake Forest, NC 27587 |



| Date | Event |
|------------------------------|---|
| Oct. 1-3, 2017 | Southeast Greenways & Trails Summit Durham, NC |
| Oct. 4, 2017 | International Walk to School Day |
| Oct. 5, 2017 10:00 – Noon | TCC One City Plaza 421 Fayetteville Street, Suite 203 Raleigh, NC 27601 |
| Oct. 17-20, 2017 | National AMPO Savannah, GA |



| Date | Event |
|------------------------------|---|
| Oct. 18, 2017 4:00 – 6:00 | Executive Board One City Plaza 421 Fayetteville Street, Suite 203 Raleigh, NC 27601 |
| Nov. 2, 2017 10:00 – Noon | TCC One City Plaza 421 Fayetteville Street, Suite 203 Raleigh, NC 27601 |
| Nov. 3-4, 2017 | 2017 NC Bike Summit Program Wilmington, NC |
| Nov. 15, 2017 4:00 – 6:00 | Executive Board One City Plaza 421 Fayetteville Street, Suite 203 Raleigh, NC 27601 |



ADJOURN

